Population genetic signatures of diffuse co-evolution between leaf-cutting ants and their cultivar fungi

A. S. MIKHEYEV,*U. G. MUELLER* and J. J. BOOMSMA+

*Section of Integrative Biology, 1 University Station C0930, University of Texas, Austin, TX 78712, USA, †Institute of Biology, Department of Population Biology, University of Copenhagen, Universitetsparken 15, DK-2100 Copenhagen, Denmark

Abstract

Switching of symbiotic partners pervades most mutualisms, despite mechanisms that appear to enforce partner fidelity. To investigate the interplay of forces binding and dissolving mutualistic pairings, we investigated partner fidelity at the population level in the attine ant-fungal cultivar mutualism. The ants and their cultivars exhibit both broad-scale co-evolution, as well as cultivar switching, with short-term symbiont fidelity maintained by vertical transmission of maternal garden inoculates via dispersing queens and by the elimination of alien cultivar strains. Using microsatellite markers, we genotyped cultivar fungi associated with five co-occurring Panamanian attine ant species, representing the two most derived genera, leaf-cutters Atta and Acromyrmex. Despite the presence of mechanisms apparently ensuring the cotransmission of symbiont genotypes, different species and genera of ants sometimes shared identical fungus garden genotypes, indicating widespread cultivar exchange. The cultivar population was largely unstructured with respect to host ant species, with only 10% of the structure in genetic variance being attributable to partitioning among ant species and genera. Furthermore, despite significant genetic and ecological dissimilarity between Atta and Acromyrmex, generic difference accounted for little, if any, variance in cultivar population structure, suggesting that cultivar exchange dwarfs selective forces that may act to create co-adaptive ant-cultivar combinations. Thus, binding forces that appear to enforce host fidelity are relatively weak and pairwise associations between cultivar lineages and ant species have little opportunity for evolutionary persistence. This implicates that mechanisms other than partner fidelity feedback play important roles in stabilizing the leafcutter ant-fungus mutualism over evolutionary time.

Keywords: attini, leaf-cutting ants, microsatellites, mutualism, switching, symbiosis

Received 2 May 2006; revision accepted 21 August 2006

Introduction

Different species engaged in a mutualistic interaction jointly occupy an ecological niche that allows for higher fitness than could be obtained by either symbiont acting alone. The persistence of an obligate mutualism through evolutionary time results from a positive balance between forces that hold the interaction together and other forces that promote selfish behaviours by the symbionts (Frank 1994, 1996). Traditionally, the interplay between selfish

Correspondence: Alexander S. Mikheyev, Fax: 1-512-471-3878; E-mail: mikheyev@mail.utexas.edu

© 2006 The Authors Journal compilation © 2006 Blackwell Publishing Ltd and cooperative forces has been viewed from a perspective of repeated interactions between a pair of mutualistic species (Hoeksema & Bruna 2000; Stanton 2003). However, recent data reveal that virtually all mutualisms involve more than two interacting species with at least occasional, and sometimes ubiquitous, horizontal transfer of symbionts, even when mechanisms ensure general vertical symbiont transfer (Herre *et al.* 1999). In a typical example, fig wasps were previously believed to form strict species pairs with their host figs, vertical cotransmission of symbiont genotypes being ensured by the capture and death of the female wasp upon entering the fig in order to lay eggs. However, recent work revealed the existence of cryptic wasp species that may even produce mixed broods consisting of several wasp species within a single fig (Molbo et al. 2003; Machado et al. 2005). Similarly, although the most widespread yucca moth was initially thought to be a single species, it is now recognized as a species complex with relatively narrow host niches (Pellmyr 1999). Furthermore, the evolution of 'cheater' moths, which over-exploit the vucca seed resources, seems to be linked with host shifts (Pellmyr et al. 1996). However, patterns of species sharing, as observed through phylogenetic relationships, could be likewise due to continuous switching between several co-evolving partners, or to periods of long-term pairwise symbiont association, followed by an occasional symbiont switch. Thus, the rate at which symbiont switching happens, and thus, to a large extent, the nature of selection acting to maintain symbioses remains unclear. Only a detailed analysis of the genetic associations within a population of several interacting mutualist species can reveal the relative strength of forces acting to bind vs. dissolve pairings of symbiotic partners.

The symbiosis between fungus-gardening (attine) ants and their fungal cultivars is a well-studied obligate mutualism, dating back an estimated 60 million years (Mueller et al. 2001). Since the origin of this agricultural system, broad-scale co-evolutionary interactions have involved both vertical symbiont transmission and horizontal sharing of lineages (Chapela et al. 1994; Hinkle et al. 1994; Mueller et al. 1998). Association of ant and fungal lineages through time appears to be insured both by the ant queens, which take bits of maternal fungus gardens on mating flights and then use them to start their own gardens (Weber 1972; Mueller 2002), and by the cultivar, which exhibits an aggression response to foreign strains, maintaining a garden monoculture (Bot et al. 2001; Poulsen & Boomsma 2005). At the same time, population-level data indicate sharing of cultivar lineages (Bot et al. 2001; Green et al. 2002), either through garden theft (Adams et al. 2000), through cultivar sexual reproduction and recombination (Mikheyev et al. 2006), or in the case of the more primitive attine ants, through a free-living fungal intermediate (Mueller et al. 1998; Green et al. 2002; Vo et al. in preparation). Although earlier studies demonstrated the existence of at least occasional exchange of cultivar strains between different host ant species, we know little about the frequency of such exchanges or whether cultivar switching dominates specialization at the population level.

The most derived members of this agricultural symbiosis, the leaf-cutting ants in the sister genera *Atta* and *Acromyrmex*, along with other higher attines in the genera *Trachymyrmex* and *Sericomyrmex* (Schultz & Meier 1995; Wetterer *et al.* 1998) cultivate specialized co-adapted fungi that apparently lack free-living relatives (Mueller 2002; Vo *et al.* in preparation). Although the two leaf-cutter genera consume similar types of vegetation (Weber 1972), they differ substantially in foraging ecology and nesting behaviour

(Hölldobler & Wilson 1990; Wetterer 1995). Mature Atta colonies have millions of workers and are housed in enormous subterranean nests that live for decades and occupy a defended territory, while destroying smaller nests of other leaf-cutting ants (Borgmeier 1922; Hölldobler & Wilson 1990; Fowler 1992). By contrast, Acromyrmex constructs much smaller, sometimes arboreal, nests that have colony sizes ranging from thousands to hundreds of thousands of workers (Pereira-da-Silva et al. 1981; Wetterer 1993, 1995). Fowler (1983) noted that there is a negative correlation in the local abundance of the two genera, suggesting the existence of competition between them. Yet, cultivar sharing has been documented between congeneric species and, likely, even between ant genera (Bot et al. 2001; Silva-Pinhati et al. 2004; Mikheyev et al. 2006). Recent evidence further suggests that most, if not all, of the fungi cultivated by leaf-cutting ants belong to a single biological species (Stradling & Powell 1986; Silva-Pinhati et al. 2004; Mikheyev et al. 2006) (Fig. 1).

Given the transmission of parental gardens by virgin queens, it seems plausible that some level of association between the ant and fungal lineages exists; certainly coevolution at the deeper phylogenetic levels occurs (Chapela *et al.* 1994; Hinkle *et al.* 1994). Vertical transmission has been proposed as a dominant mechanism for the ants to control the movement and mixing of their cultivars (Bot *et al.* 2001), as well as an important force in aligning the reproductive interests of the ants and the cultivar (Mueller 2002). Alternatively, vertical transmission may enable a

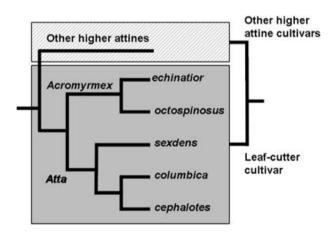


Fig. 1 Phylogenetic relationship between leaf-cutting ants in this study and their cultivars (Borgmeier 1959; Chapela *et al.* 1994; Hinkle *et al.* 1994; Schultz & Meier 1995). Two genera of leaf-cutting ants diffusely co-evolve with a widespread cultivar fungus (dark grey box). Most leaf-cutting ants cultivate one cultivar species, distinct from others associated with other higher attine genera *Trachymyrmex* and *Sericomyrmex* (slashed light grey box). However, the association may be even more diffuse than presented here, since leaf-cutters can cultivate *Trachymyrmex* fungus and vice versa in the laboratory (Stradling & Powell 1986; Sánchez-Peña 2005; J. Seal, unpublished).

solitary queen to start a colony without wasting resources on finding a new garden during the critical colony founding stage. Later, the colony may well substitute its cultivar, either through the loss of the original garden or through acquisition of strains better suited to local environmental conditions (e.g. better at processing locally available food sources). At least in the laboratory, Atta queens who lose their pellet or incipient garden can raise a brood of workers and potentially acquire a new garden (Fernández-Marín & Wcislo 2005). Finally, sporulation and sexual reproduction by the cultivar may further facilitate genetic exchange between species (Mikheyev et al. 2006). Consequently, the ant-cultivar symbiosis could operate under two opposing co-evolutionary models - characterized either by longterm pairwise interaction between an ant species and its cultivar (as traditionally assumed), or by frequent garden exchanges between species.

Prolonged pairwise co-evolution predicts the existence of an association that substantially partitions cultivar genetic variance among the different ant species. By contrast, frequent exchanges should result in relatively unstructured cultivar populations. The unique relationship between the single cultivar species and multiple sympatric species of ants allows for an explicit test of these predictions using powerful population genetic tools. To this end, we used microsatellite markers to survey the genetic structure of cultivars associated with all five species from both leaf-cutting genera (Atta and Acromyrmex) endemic to the Panama Canal Zone. Furthermore, taking advantage of the nested relationships between ant taxa (multiple ant species in two monophyletic genera), we evaluated the extent to which the genetic structure of the cultivar species tracks that of the ants.

Materials and methods

Samples and collecting

All materials used in the study were collected in the Panama Canal Zone, home to three Atta species (cephalotes, columbica and sexdens) and two closely related species of Acromyrmex (echinatior and octospinosus) (Sumner et al. 2004). The distributions of all five species overlap in the Panama Canal Zone. Between 2000 and 2004, queenright Ac. echinatior and Ac. octospinosus colonies were collected around Gamboa (except one Ac. octospinosus colony that was collected on Ancon Hill) and were subsequently kept with their original fungus gardens in the laboratory at the University of Copenhagen. Thus, resampling of the same Acromyrmex colony in the field was impossible. Having lower population densities, Atta were sampled over a slightly larger range, from Pipeline road to Gamboa. However, all of the samples spanned an area with a diameter of only ~25 km, with the vast majority having been collected within 5 km of Gamboa. Except for 10 live *At. columbica* colonies, which were also collected whole and kept at the University of Copenhagen, most *Atta* samples were collected in 2000 and 2004 and stored in 95% ethanol. The final analysis involved 62 total gardens — 16 from each of the two *Acromyrmex* species and 30 *Atta* gardens (10 *cephalotes*, 15 *columbica* and 5 *sexdens*).

Molecular methods

DNA was extracted by incubating a single cluster of fungal gongylydia (structures used to feed ant larvae) in 150 µL of 5% aqueous Chelex resin for 1.5 h at 60 °C and then at 99 °C for 10 min. Cultivars were genotyped using M13-tailed primers at nine microsatellite loci: A0659B, A0815, B0150, B0312, B0358, B0430, B0447, C0625, D0115 (Scott et al. in preparation). One microlitre of the extract was used as microlitER template and the reaction was carried out in a total volume of 10 µL. The polymerase chain reaction (PCR) contained 1 × reaction buffer, 1 mм dNTPs, 0.01 µм M13tailed primers, 0.15 μM other primer, 0.18 μM of fluorescently labelled M13 tail, 5 mM MgCl₂ and 0.1 U Taq polymerase. PCR conditions involved an initial denaturing step of 94 °C for 2 min, followed by 20 cycles of 94 °C for 10 s, 60 °C for 20 s, and 72 °C for 10 s. Subsequently, 15 more cycles were performed with the annealing temperature at 53 °C in order to assure better annealing of the fluorescently labelled tail. Finally, the reaction was incubated at 72 °C for 1 h. The length of the amplified microsatellite fragments was read using an ABI PRISM 377 genetic analyser.

Statistical analyses

Some of the leaf-cutter cultivars possessed more than two microsatellite alleles (Kweskin 2003), likely a consequence of some polyploidy or genomic duplication. Although the cohabitation of multiple fungal strains in the same garden is also a possible explanation, it is unlikely, since extracts were made of localized garden fragments less than 1 mm in diameter and since ants generally remove alien cultivar strains (Bot et al. 2001; Poulsen & Boomsma 2005). In any case, the microsatellites resulted in a potentially not fully codominant data set, since the actual number of the alleles contributing to any one marker-peak could not be exactly determined. Thus, analogous to amplified fragment length polymorphism (AFLP) analysis, we conservatively scored only for the presence or absence of bands of a particular length for each microsatellite primer pair, generating a total of 64 polymorphic dominant markers. The overall data set contained only 3.4% missing data, permitting pairwise distance measures between cultivar genotypes to be carried out in good faith. Linear binary distance computed from the resulting data matrix was analysed using nonmetric multidimensional scaling (NMDS). Additionally,

population genetic structure within the cultivars was analysed using STRUCTURE 2.1 (Falush et al. 2003). The analysis was carried out under a no admixture ancestry model (appropriate for dominant data) and correlated allele frequencies, with a burn in of 100 000 generations and a sampling interval of 500 000 additional generations. All other parameters were left as defaults. The most likely number of populations was estimated by increasing the proposed number of populations until the model likelihood peaked. To ensure repeatability of the analysis, each trial was repeated three or more times. Finally, an analysis of molelcular variance (AMOVA) examining genetic differentiation between genera, and between species within genera, was carried out in GENALEX (Peakall & Smouse 2006) using 9999 replicates to generate the null distribution. The probability of encountering genotypes identical at all loci was calculated by bootstrapping the alleles in the original data set and comparing allele profiles of any two randomly chosen individuals within each bootstrap pseudo-replicate. This analysis was carried out in MATLAB using 10⁶ pseudo-replicates.

Results

General patterns and NMDS analysis

Although leaf-cutter cultivars do exhibit relatively little diversity at highly variable ITS loci even across great geographical distances (Silva-Pinhati *et al.* 2004), microsatellite markers showed considerable variability at the population level (Table 1). Assuming unlinked markers, the probability of any two genotypes being identical by chance across all 64 dominant loci was only 0.0017. Out of the 62 fungus gardens, 56 had distinct multilocus genotypes. Only two genotypes were detected more than once. One of the shared genotypes occurred in two gardens, each associated with different *Acromyrmex* species. The other shared genotype was found in four gardens, twice with *Acromyrmex echinatior*, once with *Acromyrmex octospinosus* and once with *Atta sexdens*.

Two NMDS components were able to adequately describe the data (stress1 = 0.11), although little ant host-related structure could be observed (Fig. 2).

Table 1 Number of alleles in each of the nine microsatellite loci used in the study

| Ant host species | Locus name | | | | | | | | | | |
|------------------|------------|-------|-------|-------|-------|-------|-------|-------|-------|--|--|
| | A0659B | A0815 | B0150 | B0312 | B0358 | B0430 | B0447 | C0625 | D0115 | | |
| At. cephalotes | 4 | 4 | 8 | 2 | 6 | 7 | 2 | 5 | 4 | | |
| At. columbica | 5 | 2 | 5 | 8 | 5 | 6 | 2 | 5 | 2 | | |
| At. sexdens | 3 | 2 | 3 | 5 | 3 | 3 | 2 | 4 | 1 | | |
| Ac. echinatior | 3 | 3 | 4 | 8 | 4 | 6 | 2 | 6 | 2 | | |
| Ac. octospinosus | 3 | 3 | 4 | 8 | 4 | 4 | 1 | 5 | 2 | | |

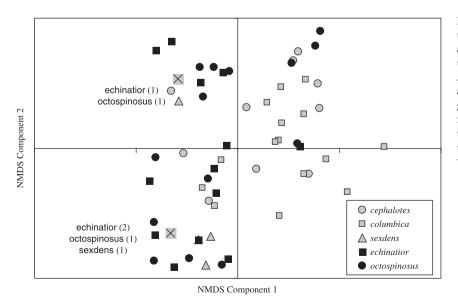


Fig. 2 Plot of the first two components of the nonmetric multidimensional scaling analysis of leaf-cutting ant cultivar genotypes. Cultivars associated with *Atta* and *Acromyrmex* genera are represented by grey and black symbols, respectively. Cultivar genotypes detected across species are indicated by crossed squares and annotations describing host ant species, as well as the numbers of gardens where the cultivar was collected in each species.

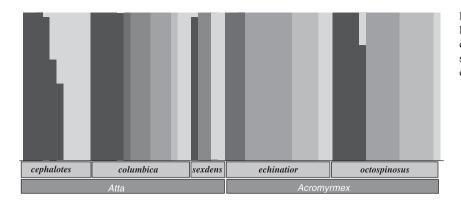


Fig. 3 Genetic structure of cultivar populations with respect to ant host. Six estimated cultivar populations, represented by six shades of grey on a white background, are distributed among five leaf-cutter species.

| Atta | | | Acromyrme | 2x | | |
|------------|-----------|---------|------------|--------------|--------------|------------|
| cephalotes | columbica | sexdens | echinatior | octospinosus | | |
| | 0.158 | 0.003 | 0.022 | 0.001 | cephalotes | Atta |
| 0.022 | | < 0.001 | 0.006 | < 0.001 | columbica | |
| 0.187 | 0.218 | | 0.178 | 0.333 | sexdens | |
| 0.074 | 0.074 | 0.049 | | 0.133 | echinatior | Acromyrmex |
| 0.108 | 0.161 | 0.013 | 0.029 | | octospinosus | 0 |

 $\begin{array}{l} \textbf{Table 2} \mbox{ Pairwise } \Phi_{\rm PT} \mbox{ distances between cultivar populations (lower triangular matrix) and their uncorrected significance values (upper triangular matrix). Statistically significant <math display="inline">\Phi_{\rm PT}$ distances are indicated in italics

Bayesian analysis of population differentiation

The most likely model in the STRUCTURE analysis subdivided cultivars into six populations. The result generally mirrored findings from the NMDS analysis, showing much unstructured variance, with perhaps some slight effect of ant host (Fig. 3). Some members of most STRUCTURE-defined populations were shared between the two genera; sharing of the others cannot be ruled out due to the relatively small number of gardens sampled per species.

Nested analysis of molecular genetic variance

An AMOVA allowed an explicit evaluation of the extent to which different levels of ant phylogeny (genera and species nested within them) contributed to the structuring of fungal molecular variance. In fact, confirming conclusions of exploratory NMDS and Bayesian data analysis methods, fungal molecular variance was largely unstructured with respect to ant phylogeny – garden to garden variation within ant species accounted for 90% of the total genetic variance ($\Phi_{PT} = 0.098$, P < 0.001). Differences between species accounted for 8% ($\Phi_{PR} = 0.077$, P < 0.001). Genus-level differences accounted for only 2% of the total variance and had only marginal significance ($\Phi_{PR} = 0.022$, P = 0.053) (Table 2). Thus, deeper levels of ant phylogeny contribute little, if anything, to the structure of cultivar genetic variance.

Discussion

Our results are consistent with those of earlier studies of leaf-cutting ant cultivars, which found low genetic variability and evidence of genetic exchange between different leaf-cutting ant genera across large geographical scales (Silva-Pinhati et al. 2004; Mikheyev et al. 2006). Our analyses also show that such garden exchange likely happens continuously at the population level, as has previously been shown for congeneric species of both lower attines and leaf-cutting ants (Bot et al. 2001; Green et al. 2002). In total, these studies suggest ubiquitous cultivar sharing throughout the attine ant-fungus symbiosis, although the limits to such exchanges between different host ant lineages remain to a large degree unknown. It does appear that higher attines, such as Trachymyrmex, cultivate lower attine cultivars in nature on rare occasion (Mueller et al. 1998), while, at least in the laboratory, cultivars may be reciprocally exchanged between leaf-cutters and Trachymyrmex (Stradling & Powell 1986; Sánchez-Peña 2005; J. Seal, unpublished). The existence of widespread exchange parallels that in the fungus-gardening termites, where horizontal transmission through fungal fruiting normally is the default (Aanen et al. 2002; De Fine Licht et al. 2006). Thus, it seems that, in both the ants and the termites, co-evolution occurs between suites of symbiotic species, rather than between species pairs.

The presence of the same genotype across different species and genera of ants indicates that fungus gardens

routinely undergo replacement with strains acquired horizontally, as clones, from other species. We observed two repeatedly sampled genotypes that were shared between two or three species, indicating at least three horizontal interspecific transfers of clonal garden material. Thus, at least 5% (3/62) of colonies appeared to cultivate garden clones whose genotypes have originated in other species. Relatively limited sampling at the species level, which reduced the likelihood that a shared cultivar strain would also be collected in another species, likely made us underestimate the horizontal exchange of cultivars. Whatever the actual number of genotypes shared among species, these results argue against complex pairwise genetic integration between cultivar strains and particular ant species, because an identical genotype of the cultivar can service both leaf-cutter genera.

Despite apparent cotransmission of mutualist genotypes during colony reproduction (Weber 1972) and exclusion of alien garden lineages (Bot et al. 2001; Poulsen et al. 2005), cultivar switching dominates the symbiosis. Thus, associations between ant genotypes, be it at the level of species or genus, do not persist through evolutionary time. Yet, some significant differentiation of the cultivar population nonetheless exists at the species level. Several mechanisms, both adaptive and nonadaptive, may create such structure in the cultivar population. Adaptive forces may associate particular ant-cultivar lineage combinations, either through differential fitness between host-symbiont pairings or through symbiont choice, whereby ants select fungi offering higher fitness (Mueller et al. 2004). Nonadaptive explanations include shared genealogy, fine-scale habitat partitioning between ant species (making intraspecific encounters and garden exchanges less frequent), and likely many others. The phylogenetic nesting of the five leaf-cutter species within two genera permits some discrimination between these two classes of explanations. If co-adaptation between ants and fungi occurs, substantial amounts of cultivar genetic variance should be partitioned with respect to ant genus, given the different evolutionary histories and ecological niches of Acromyrmex and Atta (Fowler 1983; Hölldobler & Wilson 1990; Wetterer 1995). Our data do not support this prediction, exhibiting marginally nonsignificant amounts of intergeneric structure; far less than even intraspecific genetic structure. Alternatively, selection could act on fungi with respect to host habitat preference. Atta cephalotes and Acromyrmex octospinosus both prefer relatively undisturbed forest habitats, whereas Atta sexdens and Acromyrmex echinatior often occur at relatively more disturbed, drier sites and Atta columbica being an intermediate between these two extremes. However, our data do not support that expectation either, since both Acromyrmex-associated fungi being more similar to those cultivated by Atta sexdens, as evidenced by clustering in the NMDS analysis in Fig. 2, the Φ_{PT} values

in Table 2 and by the observation that *Acromyrmex* and *Atta sexdens* may share identical cultivar genotypes.

The diffuse nature of the ant-fungus interaction may require adjustments in the conceptual model of co-evolution used to explain many features of the attine symbiosis, which is based on pairwise species interactions (Frank 1994). Our present results show that while avoidance of host exchange plays an important role in the mutualism (Bot *et al.* 2001; Mueller 2002; Poulsen & Boomsma 2005), it does not ensure interaction specificity in the longer term. At that level, leaf-cutting ant-fungus interactions are characterized by: (i) a widespread cultivar undergoing frequent exchange by a group of phylogenetically diverse ant hosts, and (ii) independent dispersal by the cultivar, possibly much farther than its ant hosts (Mikheyev *et al.* 2006).

Prospects for co-adaptation

Frequent host switching may diminish the extent to which fungi are able to adapt to their ant hosts. The fate of a mutation arising in the fungus garden, and changing the fitness consequences of the cultivar's interaction with its current ant host, is less predictable than in a pairwise species-interaction model. When a fungus becomes transferred to a different host, the fitness value of such a mutation depends both on the frequencies of other ant species to which a fungus may be transferred and the way this mutation affects pairwise interactions with these other hosts. For example, a mutation enhancing fungal fitness in one ant species may be detrimental in others, thus making its spread through the general leaf-cutter community unlikely. Furthermore, even if a mutation affects one ant host, with zero effect on the others, the fitness consequences of any mutation affecting a particular ant host, even while having no effect on the others, may still become attenuated due to the selection-drift balance if host shifts occur commonly enough.

Alternatively, reshuffling of the cultivar genome through recombination (Mikheyev *et al.* 2006) may create favourable gene-host combinations. In this case, a single gene mutation in a fungus garden, although still vulnerable to selection-drift balance, may be maintained indefinitely in association with a particular ant host, though the nonspecific remainder of the fungal genome continues to be freely exchanged among ant species. This scenario is likewise consistent with our data, based on presumably neutral microsatellite loci, which would not be expected to show any species–specific associations. However, this scenario appears unlikely, since genetically identical clones were observed shared between the different species and genera of ants.

Although co-evolution characterizes the attine antfungus symbiosis at the deepest phylogenetic levels (Chapela *et al.* 1994; Hinkle *et al.* 1994), its origins and maintenance appear mysterious in the face of frequent host switches observed at the global and population levels. However, in many other nonobligate mutualists, regionally co-adapted pairings may still exist if selection acts across a geographical mosaic of mutualist populations (Thompson 2005). Thus, a closer look at differences across populations of the same species may provide a key to elucidating the forces binding ant and cultivar lineages. Such investigations will be made easier by the realization that relatively frequent fungal cultivar switching occurs across the genera of leaf-cutting ants, creating intriguing new possibilities for exploring such co-evolutionary trajectories.

Acknowledgements

Funding for this research has been provided by NSF [IRCEB DEB-0110073] to U.G.M. and by a NSF Dissertation Improvement Grant [DEB-0508613] to A.S.M. J.J.B. was supported by the Danish Natural Science Research Council. Additional funding for this research was funded by fellowships from the US EPA, the Dolores Zohrab Liebmann Fund, as well as research grants from the University of Texas section of Ecology, Evolution and Behaviour to A.S.M. A two-month stay of A.S.M. in Copenhagen was funded by the Danish PhD School ISOBIS. We would like to thank S. Mathiasen and J. Scott for advice on microsatellite techniques and general laboratory help and B. Baer, S. Solomon and M. Poulsen, as well as other researchers at the University of Copenhagen for helping to collect the materials used in this study and generously sharing them. We are deeply greatful to S. A. Rehner for sharing his ideas and unpublished findings, which seeded the current work. This paper has been considerably improved by discussion with M. Kirkpatrick and P. Abbot, as well as by comments on the manuscript made by N. Biani, B. Klein, A. Herre, A. M. Schmidt and an anonymous reviewer.

References

- Aanen DK, Eggleton P, Rouland-Lefevre C, Guldberg-Froslev T, Rosendahl S, Boomsma JJ (2002) The evolution of fungusgrowing termites and their mutualistic fungal symbionts. *Proceedings of the National Academy of Sciences, USA*, 99, 14887– 14892.
- Adams RMM, Mueller UG, Holloway AK, Green AM, Narozniak J (2000) Garden sharing and garden stealing in fungus-growing ants. *Naturwissenschaften*, 87, 491–493.
- Borgmeier T (1922) Combates entre sauvas. *Chacares e Quintais, Sao* Paulo, **26**, 51.
- Borgmeier T (1959) Revision der Gattung Atta Fabricius (Hymenoptera, Formicidae). Studia Entomologica, 2, 321–390.
- Bot ANM, Rehner SA, Boomsma JJ (2001) Partial incompatibility between ants and symbiotic fungi in two sympatric species of *Acromyrmex* leaf-cutting ants. *Evolution*, 55, 1980–1991.
- Chapela IH, Rehner SA, Schultz TR, Mueller UG (1994) Evolutionary history of the symbiosis between fungus-growing ants and their fungi. *Science*, **266**, 1691–1694.
- De Fine Licht HH, Boomsma JJ, Aanen DK (2006) Presumptive horizontal symbiont transmission in the fungus-growing termite *Macrotermes natalensis*. *Molecular Ecology*, **15**, 3131–3138.

© 2006 The Authors

Journal compilation © 2006 Blackwell Publishing Ltd

- Falush D, Stephens M, Pritchard JK (2003) Inference of population structure using multilocus genotype data: linked loci and correlated allele frequencies. *Genetics*, **164**, 1567–1587.
- Fernández-Marín H, Wcislo WT (2005) Production of minima workers by gynes of *Atta colombica* Guérin-Ménéville (Hymenoptera: Formicidae: Attini) that lack a fungal pellet. *Journal of the Kansas Entomological Society*, **78**, 290–292.
- Fowler HG (1983) Distribution patterns of Paraguayan leafcutting ants Atta and Acromyrmex Formicidae Attini. Studies on Neotropical Fauna and Environment, 18, 121–138.
- Fowler HG (1992) Patterns of colonization and incipient nest survival in Acromyrmex niger and Acromyrmex balzani (Hymenoptera: Formicidae). Insectes Sociaux, 39, 347–350.
- Frank SA (1994) Genetics of mutualism the evolution of altruism between species. *Journal of Theoretical Biology*, **170**, 393–400.
- Frank SA (1996) Host-symbiont conflict over the mixing of symbiotic lineages. Proceedings of the Royal Society of London. Series B, Biological Sciences, 263, 339–344.
- Green AM, Adams RMM, Mueller UG (2002) Extensive exchange of fungal cultivars between sympatric species of fungusgrowing ants. *Molecular Ecology*, **11**, 191–195.
- Herre EA, Knowlton N, Mueller UG, Rehner SA (1999) The evolution of mutualisms: exploring the paths between conflict and cooperation. *Trends in Ecology & Evolution*, 14, 49.
- Hinkle G, Wetterer JK, Schultz TR, Sogin ML (1994) Phylogeny of the attine ant fungi based on analysis of small subunit ribosomal RNA gene sequences. *Science*, **266**, 1695–1697.
- Hoeksema JD, Bruna EM (2000) Pursuing the big questions about interspecific mutualism: a review of theoretical approaches. *Oecologia, Berlin*, **125**, 321–330.
- Hölldobler B, Wilson EO (1990) *The Ants*. Harvard University Press, Cambridge, Massachusetts.
- Kweskin MP (2003) Molecular and behavioral ecology of fungusgrowing ants and their fungi. MSc Thesis, University of Texas.
- Machado CA, Robbins N, Gilbert MTP, Herre EA (2005) Critical review of host specificity and its coevolutionary implications in the fig/fig-wasp mutualism. *Proceedings of The National Academy* of Sciences, USA, **102**, 6558–6565.
- Mikheyev AS, Mueller UG, Abbot P (2006) Cryptic sex and manyto-one coevolution in the fungus-growing ant symbiosis. *Proceedings of the National Academy of Sciences*, USA, **103**, 10702– 10706.
- Molbo D, Machado CA, Sevenster JG, Keller L, Herre EA (2003) Cryptic species of fig-pollinating wasps: Implications for the evolution of the fig-wasp mutualism, sex allocation, and precision of adaptation. *Proceedings of the National Academy of Sciences*, USA, **100**, 5867–5872.
- Mueller UG (2002) Ant versus fungus versus mutualism: antcultivar conflict and the deconstruction of the attine ant-fungus symbiosis. *American Naturalist*, **160**, S67–S98.
- Mueller UG, Poulin J, Adams RMM (2004) Symbiont choice in a fungus-growing ant (Attini, Formicidae). *Behavioral Ecolology*, 15, 357–364.
- Mueller UG, Rehner SA, Schultz TR (1998) The evolution of agriculture in ants. *Science*, **281**, 2034–2038.
- Mueller UG, Schultz TR, Currie CR, Adams RMM (2001) The origin of tha attine-fungus symbiosis. *Quarterly Review of Biology*, 76, 169–197.
- Peakall R, Smouse PE (2006) GENALEX6: genetic analysis in Excel. Population genetic software for teaching and research. *Molecular Ecology Notes*, 8, 288–295.

- Pellmyr O (1999) Systematic revision of the yucca moths in the *Tegeticula yuccasella* complex (Lepidoptera: Prodoxidae) north of Mexico. *Systematic Entomology*, **24**, 243–271.
- Pellmyr O, Leebens-Mack J, Huth CJ (1996) Nonmutualistic yucca moths and their evolutionary consequences. *Nature*, **380**, 155– 156.
- Pereira-da-Silva V, Forti LC, Cardoso LG (1981) Dinámica populacional e caracterização dos ninhos de Acromyrmex coronatus (Fabricius, 1804) (Hymenoptera, Formicidae). Revista Brasileira de Entomologia, 25, 87–93.
- Poulsen M, Boomsma JJ (2005) Mutualistic fungi control crop diversity in fungus-growing ants. *Science*, **307**, 741–744.
- Poulsen M, Cafaro M, Boomsma JJ, Currie CR (2005) Specificity of the mutualistic association between actinomycete bacteria and two sympatric species of *Acromyrmex* leaf-cutting ants. *Molecular Ecology*, 14, 3597–3604.
- Sánchez-Peña SR (2005) Essays on organismal aspects of the fungusgrowing ant symbiosis: ecology, experimental symbiont switches and fitness of Atta, and a new theory on the origin of ant fungiculture. PhD Thesis, University of Texas.
- Schultz TR, Meier R (1995) A phylogenetic analysis of the fungus-growing ants (Hymenoptera: Formicidae: Attini) based on morphological characters of the larvae. *Systematic Entomology*, 20, 337–370.
- Silva-Pinhati ACO, Bacci MJ, Hinkle G et al. (2004) Low variation in ribosomal DNA and internal transcribed spacers of the symbiotic fungi of leaf-cutting ants (Attini: Formicidae). *Brazilian Journal of Medical and Biological Research*, **37**, 1463– 1472.

- Stanton ML (2003) Interacting guilds: moving beyond the pairwise perspective on mutualisms. *American Naturalist*, 162, S10–S23.
- Stradling DJ, Powell RJ (1986) The cloning of more highly productive fungal strains: a factor in the speciation of fungus-growing ants. *Experientia*, **43**, 962–964.
- Sumner S, Aanen DK, Delabie JC, Boomsma JJ (2004) The evolution of social parasitism in *Acromyrmex* leaf-cutting ants: a test of Emery's rule. *Insectes Sociaux*, **51**, 37–42.
- Thompson JN (2005) The Geographic Mosaic of Coevolution (Interspecific Interactions). University of Chicago Press, Chicago, Illinois.
- Weber NA (1972) *Gardening Ants, the Attines*. Memoirs of the American Philosophical Society, Philadelphia.
- Wetterer JK (1993) Foraging and nesting ecology of a Costa Rican leaf-cutting ant, *Acromyrmex volcanus*. *Psyche*, **100**, 65–76.
- Wetterer JK (1995) Forager size and ecology of *Acromyrmex coronatus and* other leaf-cutting ants in Costa Rica. *Oecologia, Berlin,* **104**, 409–415.
- Wetterer JK, Schultz TR, Meier R (1998) Phylogeny of fungusgrowing ants (Tribe Attini) based on mtDNA sequence and morphology. *Molecular Phylogenetics and Evolution*, **9**, 42–47.

A. S. Mikheyev completed this work as a part of his doctoral dissertation, which deals with the evolutionary relationships between ants and their cultivar fungi. U. G. Mueller's research focuses extensively on the biology of the fungus-gardening ant/microbe symbiosis. J. J. Boomsma works on a wide array of evolutionary questions, mostly with social insects.